Office of Educational Quality and Accountability

840 Research Parkway, Suite 455, Oklahoma City, OK, 73104 (405) 522-5399 Fax: (405) 525-0373 Web: http://www.EdProfiles.info

VERDEN HIGH SCHOOL (9-12)

VERDEN PUBLIC SCHOOLS

Post Office Box 99, Verden, OK 73092 Telephone: (405) 453-7805

26-1099-705

Community Characteristics

Community Group

G2

About this District: VERDEN

Square Miles Covered by District: 101 Number of School Sites in District: 2 *Telephone:* (405) 453-7247

Post Office Box 99 Verden, OK 73092-0099



County: GRADY

economic Data			
School	<u>District</u>	Group Average	State Averag
66.3%	68.2%	53.5%	49.4%
0.0%	0.0%	2.3%	8.8%
1.2%	0.8%	0.3%	2.3%
8.1%	7.2%	7.0%	16.8%
11.6%	11.0%	28.0%	13.9%
12.8%	12.9%	8.9%	8.8%
DNS	\$36,940	\$52,187	\$49,471
61.6%	72.0%	77.1%	62.7%
iie)			
DNS	1,439	1,881	7,555
DNS	25.5%	23.1%	24.6%
DNS	65.7%	69.3%	65.2%
DNS	\$63,140	\$55,655	\$65,458
DNS	\$52,143	DNS	\$48,038
DNS	12.7%	17.2%	16.5%
DNS	3.7%	6.3%	6.0%
DNS	18.5%	15.3%	12.7%
DNS	37.8%	41.0%	31.6%
DNS	19.6%	22.1%	23.7%
DNS	6.3%	6.4%	7.4%
DNS	17.8%	15.2%	24.5%
DVG	40.50	25.204	25.00
			37.9%
			9.6
6.1%	7.3%	10.5%	10.0%
17.0	52. 0	20.4	,
17.2	52.8	20.4	15.4
	0.0% 1.2% 8.1% 11.6% 12.8% DNS 61.6% DNS 61.6% DNS DNS DNS DNS DNS DNS DNS DNS DNS DN	Color	Color

None

38%

2.3

There was 1 suspension (of more than 10 days) for every ____ students.

Parents Attending Parent/Teacher Conference Patrons' Volunteer Hours per Student 284.7

71%

2.8

183.2

73%

3.1

None

70%

3.2

VERDEN - VERDEN HIGH SCHOOL 26-I099-705

2016-17 School Educational Process

Classroom & Administration Characteristics	<u>School</u>	District	Community Group Average	State Average
Fall Enrollment	86	264	346	1,279
Average Enrollment throughout the Year (ADM)	85	262	343	1,267
% of Students Identified as Gifted/Talented	DNS	6.1%	13.3%	14.5%
% of Students as English Language Learners (ELL)	0.0%	0.0%	1.5%	7.1%
% of Students in Special Education	23.3%	19.3%	20.3%	15.8%
Non-Special Ed. Teachers (Based on Full Time Equivalent, FTE):				
Number of Teachers	5.8	16.1	21.5	67.8
Average Salary (w/ Fringe)	\$43,235	\$43,884	\$43,969	\$45,010
% of Teachers with Advanced Degree(s)	53.1%	23.1%	25.8%	25.6%
Average Years of Experience	23.6	17.8	13.7	12.4
Special Education Teachers (FTE)	0.0	0.2	1.7	8.2
Counselors (FTE)	0.3	0.6	0.7	2.9
Other Certified Professional Staff (FTE)	0.8	2.9	1.3	6.3
Administrators (FTE)	1.0	3.0	2.4	6.4
Teachers per Administrator	5.8	5.4	9.5	11.8
Average Salary (w/ Fringe) per Administrative FTE	\$72,969	\$61,791	\$79,460	\$79,629

High School Curriculum (Only for HS with 12th Grade)

% of Juniors & Seniors Taking Career-Tech Offered Courses	86.5%	86.5%	65.3%	47.0%
% of HS Graduates Completing Regents' College-Bound Curriculum	89.0%	89.0%	80.7%	79.8%
Average HS Course Offerings by Site				
Non-electives:				
Fine Arts	0	0.0	3.5	8.1
Science	6	6.0	4.5	6.2
Mathematics	3	3.0	4.4	5.7
Computer Education	2	2.0	2.7	3.1
Social Studies	5	5.0	5.3	6.8
English Language Arts (ELA)	4	4.0	4.3	5.2
World Languages	0	0.0	0.7	2.4
Electives	11	11.0	11.9	15.5
Total Number of Courses Offered	31	31.0	37.2	52.9

Sources of District Revenues (All Funds)

District	34.2%	34.8%	40.5%
County	2.6%	2.2%	2.7%
State Dedicated	19.2%	8.6%	7.3%
State Appropriated	33.6%	39.5%	38.2%
Federal	10.4%	14.8%	11.3%

District Expenditures (Bond Funds Excluded)

	District		Community Group		State	
	%	\$/ADM	%	\$/ADM	%	\$/ADM
Instruction	52.3%	\$4,401	52.2%	\$4,639	53.6%	\$4,105
Instructional Support	0.8%	\$65	2.3%	\$203	3.7%	\$280
Student Support	9.7%	\$817	5.9%	\$525	7.0%	\$539
School Administration	9.9%	\$830	5.5%	\$492	5.8%	\$443
District Administration	3.3%	\$281	5.6%	\$494	3.0%	\$232
District Support	14.6%	\$1,229	18.2%	\$1,617	17.6%	\$1,350
Other	9.5%	\$800	10.4%	\$923	9.3%	\$710
Total		\$8,423		\$8,893		\$7,658
Debt Service in Addition to Above		\$520		\$485		\$947

Data Not Shown (DNS)

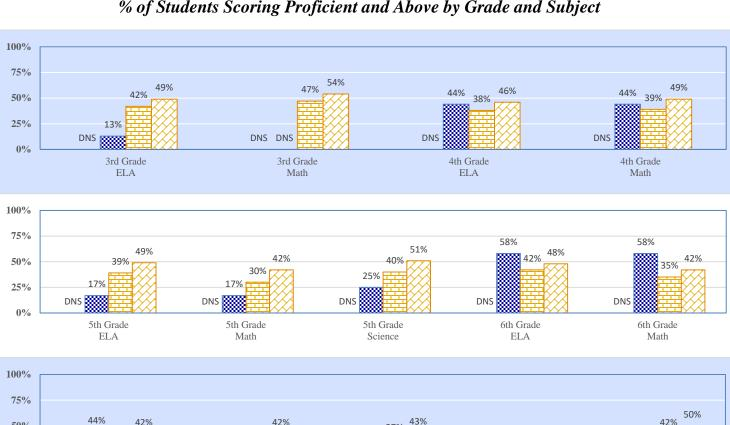
VERDEN - VERDEN HIGH SCHOOL 26-1099-705

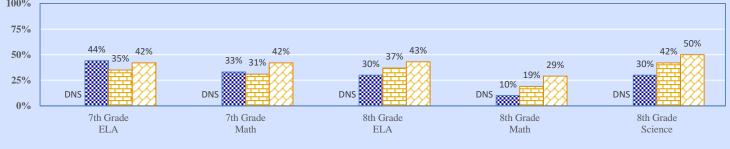
2016-17 Student Performance (Regular Education Students, Full Academic Year at This Site)

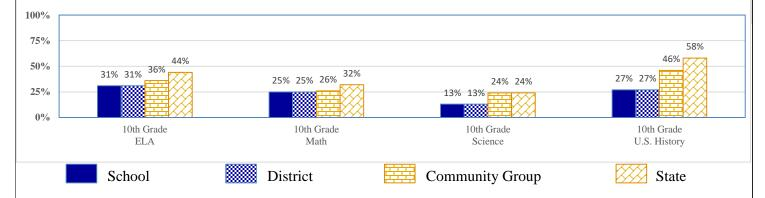


The state of Oklahoma adopted much higher performance standards in 2017. The test results are therefore not comparable to those from previous years.

% of Students Scoring Proficient and Above by Grade and Subject







Data Not Shown (DNS)

Possible Reasons: (1) Not Applicable (2) Data Protected by Privacy Laws (3) No Valid Data to Complete Calculation

VERDEN - VERDEN HIGH SCHOOL 26-I099-705

2016-17 Student Performance (All Students)

