

Clas

2016 SCHOOL PROFILES

Office of Educational Quality and Accountability 840 Research Parkway, Suite 455, Oklahoma City, OK, 73104 (405) 522-5399 Fax: (405) 525

Fax: (405) 525-0373 Web: http://www.EdProfiles.info

LINDSAY MIDDLE SCHOOL (6-8)

LINDSAY PUBLIC SCHOOLS

805 West Creek, Lindsay, OK 73052 Telephone: (405) 756-3133

25-1009-505

Community Characteristics

conomic Data	School	District	State Average
Ethnic Makeup Based upon Fall Enrollment:			
Caucasian	74%	75%	58
Black	0%	0%	9
Asian	0%	0%	2
Hispanic	7%	9%	16
Native American	19%	15%	149
Average Property Valuation per Student (12/2016)		\$63,679	\$49,62
Students Eligible for Free/Reduced Lunch	51%	56%	62
ensus Data (American Community Survey 2011-2015 5-Year Estimates Unless O	therwise Noted)		
District Population		6,123	7,40
Poverty Rate		16%	17
Unemployment Rate		5%	6
Average Household Income		\$59,505	\$63,89
Single-Parent Families		25%	34
Highest Educational Level for Adults Age 25+			
College Degree		12%	24
H.S. Diploma w/o College Degree		74%	63
Less than 12th Grade Education		14%	13
ration, Motivation & Parental Support			
KG-3rd graders receiving reading remediation		34%	39
Average Number of Days Absent per Student	7.9	8.9	9
Mobility Rate (Incoming Students)	6%	10	
Student Suspension Ratio: (Higher number is better.)			
There was 1 suspension (of 10 days or less) for every students	87.3	42.0	13
There was 1 suspension (of more than 10 days) for every students	0.0	None	171
Parents Attending Parent/Teacher Conference	74%	74	
Patrons' Volunteer Hours per Student	0.7	0.6	3
le Offenders & Offenses (Office of Juvenile Affairs)*			
One set of second states are shown at (III-1 are second states)		180.0	119
One out of every students was charged. (Higher number is better.)			
One out of every students was charged. (Higher number is better.) Of those charged, each averaged offense(s).		2.9	2

*These statistics are provided as another indicator of the environment in which schools must operate. In most cases the offenses were not committed at school.

2015-2016 School Educational Process

ssroom & Administration Characteristics		District Total	ES/MS/JHS
ssiooni & Hannisti attori Characteristics	School	(All Schools)	State Average
Fall Enrollment	262	1,260	386
Students as English Language Learners (ELL)	0.8%	4.3%	8.7%
Students in Special Education*	16.0%	16.9%	15.5%
Non-Special Ed. Teachers (FTE):			
Number of Teachers	15.6	75.0	21.3
Average Salary (w/ Fringe)	\$42,741	\$43,340	\$44,573
Teachers with Advanced Degree(s)	17.6%	19.9%	23.0%
Average Years of Experience	13.7	13.1	12.8
Special Education Teachers (FTE)*	2.0	9.0	2.4
Counselors (FTE)	1.0	2.8	0.7
Other Certified Professional Staff (FTE)	0.5	1.7	1.8
Administrators (FTE)	1.0	4.8	1.3

*Each school has its own unique characteristics for special education programs. Please contact the school for program specific information.

◆ Symbols Used on this Report ◆					
DNA = Data Not Available	RM = Revised Methodology	FTE = Full Time Equivalen	** = Data Protected by Privacy Laws		
NA = Not Applicable	ADM = Average Daily Membersl	hip (Average Enrollment)	FTR = School/District Failed to Respond with Useable Data		

%

% Advanced

[%

% Advanced

% Advanced

% Proficient & Above


% Proficient & Above

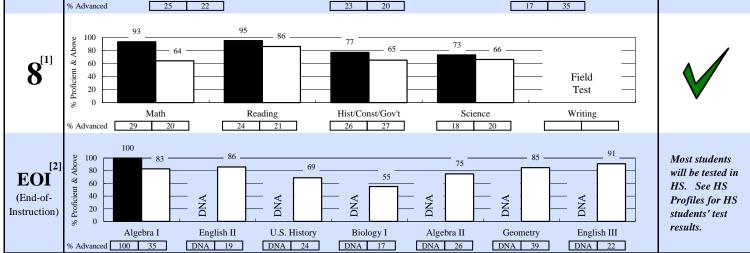
% Proficient & Above

Proficient & Abovε

Proficient & Above

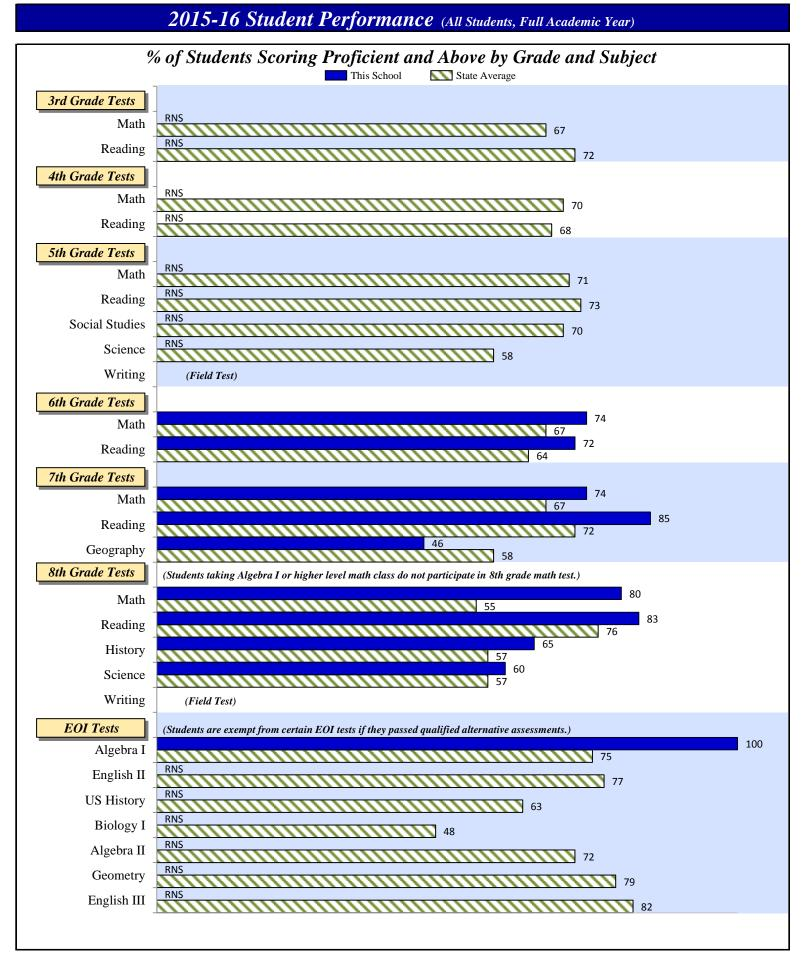
Grade





[1]: Students taking Algebra I or higher level math class do not participate in 8th grade math test. [2]: Students are exempt from certain EOI tests if they passed qualified alternative assessments.

• Performance Benchmark Symbols (*Test results must be available for every subject.*) ✓ (The 'Basic-70' Benchmark) = at least 70% of students scoring "Proficient & Above" in all subjects. 🔆 (The 'Advanced-25' Benchmark) = meet the Basic-70 benchmark plus at least 25% of students scoring "Advanced" in all subjects.



Results Not Shown (RNS) for This School

Test results cannot be shown if no students were tested (grade not offered), if test results were not available (no record found), or if circumstances require that results be protected by federal privacy laws.