

2015 SCHOOL PROFILES

Office of Educational Quality and Accountability 840 Research Parkway, Suite 455, Oklahoma City, OK, 73104 (405) 522-5399 Fax: (405) 525

Fax: (405) 525-0373 Web: http://www.EdProfiles.info

MITCHELL ELEMENTARY (EC-6)

TULSA PUBLIC SCHOOLS

733 North 73rd East Avenue, Tulsa, OK 74115 Telephone: (918) 833-8740

72-1001-330

Community Characteristics

economic Data	School	District	State Average
Ethnic Makeup Based upon Fall Enrollment:			
Caucasian	28%	36%	599
Black	13%	27%	9
Asian	0%	2%	29
Hispanic	53%	30%	169
Native American	6%	6%	159
Average Property Valuation per Student (12/2015)		\$57,724	\$47,32
Students Eligible for Free/Reduced Lunch	100%	91%	61
Census Data (American Community Survey 2010-2014 5-Year Estimates Unless O	therwise Noted)		
District Population		284,286	7,38
Poverty Rate		23%	17
Unemployment Rate	9%	7	
Average Household Income	\$57,116	\$62,87	
Single-Parent Families		49%	34
Highest Educational Level for Adults Age 25+			
College Degree		26%	24
H.S. Diploma w/o College Degree	59%	63	
Less than 12th Grade Education		15%	13
ration, Motivation & Parental Support			
KG-3rd graders receiving reading remediation	56%	55%	39
Average Number of Days Absent per Student	8.6	13.5	9
Mobility Rate (Incoming Students)	22%	19%	10
Suspension to Student Ratio: (Higher number is better.)			
There was 1 suspension (of 10 days or less) for every students	3.5	4.8	13
There was 1 suspension (of more than 10 days) for every students	265.0	70.7	155
Parents Attending Parent/Teacher Conference	71%	71%	74
Patrons' Volunteer Hours per Student	4.3	5.1	3
ile Offenders & Offenses (Office of Juvenile Affairs)*			
One out of every students was charged. (<i>Higher number is better.</i>)		55.8	108
Of those charged, each averaged offense(s).		2.4	2
Of those charged, were alleged gang members.		55	0

*These statistics are provided as another indicator of the environment in which schools must operate. In most cases the offenses were not committed at school.

2014-2015 School Educational Process

lassroom & Administration Characteristics		District Total	ES/MS/JHS
	School	(All Schools)	State Average
Fall Enrollment	530	41,043	387
Students as English Language Learners (ELL)	39.4%	18.1%	8.6%
Students in Special Education*	14.3%	16.5%	15.3%
Non-Special Ed. Teachers (FTE):			
Number of Teachers	30.5	2,119.1	21.3
Average Salary (w/ Fringe)	\$41,632	\$44,363	\$44,307
Teachers with Advanced Degree(s)	25.9%	25.9%	22.2%
Average Years of Experience	6.6	10.5	11.9
Special Education Teachers (FTE)*	3.0	318.4	2.4
Counselors (FTE)	1.0	127.1	0.8
Other Certified Professional Staff (FTE)	1.9	259.9	1.8
Administrators (FTE)	1.0	224.8	1.3

*Each school has its own unique characteristics for special education programs. Please contact the school for program specific information.

◆ Symbols Used on this Report ◆					
DNA = Data Not Available	RM = Revised Methodology	FTE = Full Time Equivalen	t ** = Data Protected by Privacy Laws		
NA = Not Applicable	ADM = Average Daily Members	hip (Average Enrollment)	FTR = School/District Failed to Respond with Useable Data		

% Advanced

% Advanced

% Advanced

% Advanced

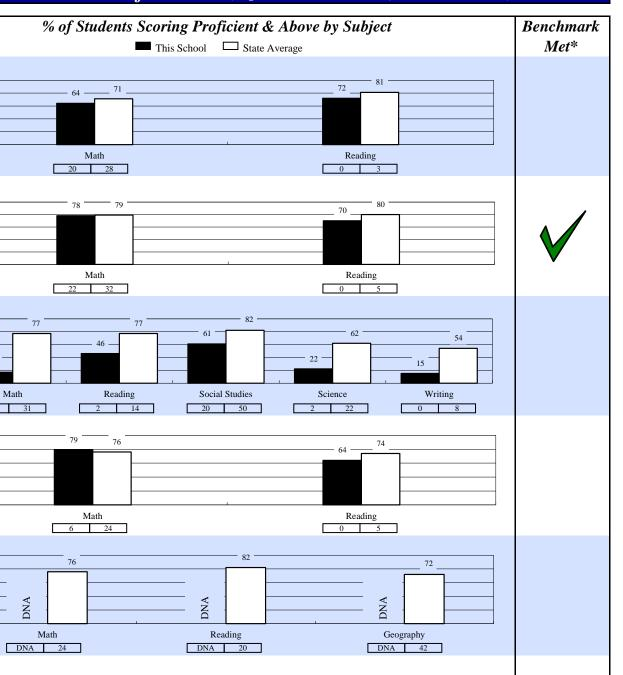
% Proficient & Above

% Proficient & Above

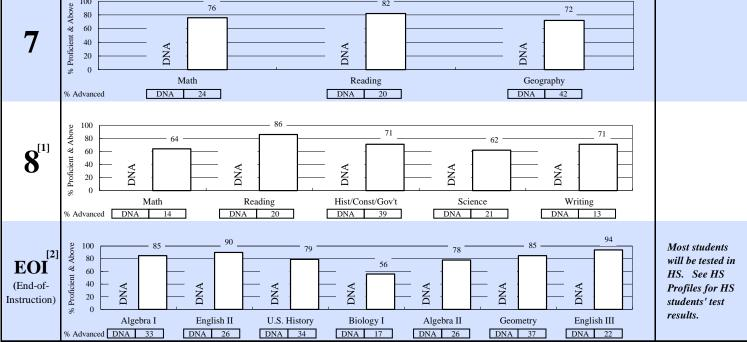
Proficient & Above

Proficient & Above

Grade



2014-15 Student Performance (Regular Education Students, Full Academic Year)

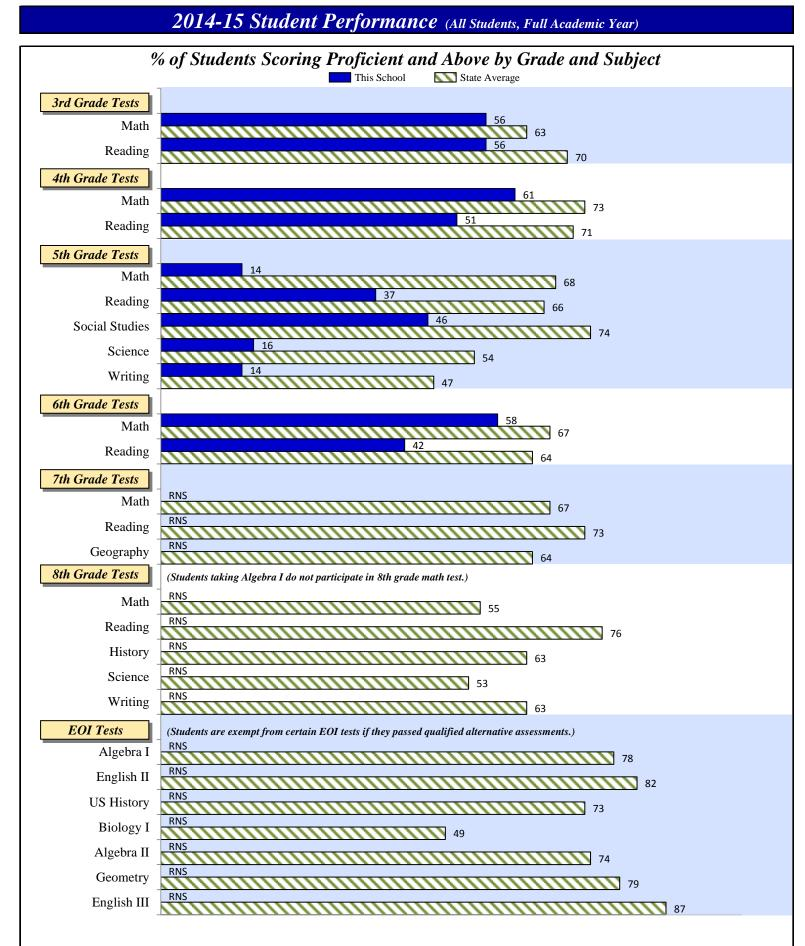


[1]: Students taking Algebra I do not participate in 8th grade math test.

[2]: Students are exempt from certain EOI tests if they passed qualified alternative assessments.

◆ Performance Benchmark Symbols (Test results must be available for every subject.) ◆ ✓ (The 'Basic-70' Benchmark) = at least 70% of students scoring "Proficient & Above" in all subjects.

🔆 (The 'Advanced-25' Benchmark) = meet the Basic-70 benchmark plus at least 25% of students scoring "Advanced" in all subjects.



♦ Results Not Shown (RNS) for This School

Test results cannot be shown if no students were tested (grade not offered), if test results were not available (no record found), or if circumstances require that results be protected by federal privacy laws.