

2015 SCHOOL PROFILES

Office of Educational Quality and Accountability 840 Research Parkway, Suite 455, Oklahoma City, OK, 73104 (405) 522-5399 Fax: (405) 525

Fax: (405) 525-0373 Web: http://www.EdProfiles.info

SPRINGER HIGH SCHOOL (9-12)

SPRINGER PUBLIC SCHOOLS

16624 US Hwy 77, Springer, OK 73458 Telephone: (580) 653-2471

10-1021-705

Community Characteristics

<u>School</u>	<u>District</u>	State Average
80%	82%	59%
4%	3%	9%
2%	1%	2%
7%	5%	16%
7%	10%	15%
	\$187,696	\$47,329
52%	64%	61%
	80% 4% 2% 7% 7%	80% 82% 4% 3% 2% 1% 7% 5% 7% 10% \$187,696

U.S. Census Data (American Community Survey 2010-2014 5-Year Estimates Unless Otherwise Noted)

District Population	1,279	7,387
Poverty Rate	12%	17%
Unemployment Rate	9%	7%
Average Household Income	\$51,322	\$62,871
Single-Parent Families	45%	34%
Highest Educational Level for Adults Age 25+		
College Degree	10%	24%
H.S. Diploma w/o College Degree	75%	63%
Less than 12th Grade Education	15%	13%

Preparation, Motivation & Parental Support

	42%	39%
5.4	8.3	9.8
11%	15%	10%
8.0	10.6	13.1
s 28.0	101.0	155.1
51%	83%	74%
17.9	5.2	3.4
5	11% 8.0 s 28.0 51%	11% 15% 8.0 10.6 s 28.0 101.0 51% 83%

Juvenile Offenders & Offenses (Office of Juvenile Affairs)*

One out of every students was charged. (<i>Higher number is better.</i>)	101.0	108.6
Of those charged, each averaged offense(s).	1.5	2.1
Of those charged, were alleged gang members.	0	0.4

*These statistics are provided as another indicator of the environment in which schools must operate. In most cases the offenses were not committed at school.

	Svn	nbols Used on this Report 🛛 🔶	
DNA = Data Not Available	RM = Revised Methodology	FTE = Full Time Equivaler	** = Data Protected by Privacy Laws
NA = Not Applicable	ADM = Average Daily Membership	(Average Enrollment)	FTR = School/District Failed to Respond with Useable Data

Class

2014-15 School Educational Process

sroom & Administration Characteristics	School	District Total (All Schools)	High School State Average
Fall Enrollment	56	202	<u>5tate Average</u> 374
Students as English Language Learners (ELL)	0.0%	0.0%	3.5%
Students in Special Education*	19.6%	14.9%	15.5%
Non-Special Ed. Teachers (FTE):			
Number of Teachers	6.8	19.3	20.9
Average Salary (w/ Fringe)	\$42,341	\$40,713	\$45,736
Teachers with Advanced Degree(s)	36.8%	27.3%	30.0%
Average Years of Experience	13.0	10.2	12.9
Special Education Teachers (FTE)*	1.0	2.0	2.7
Counselors (FTE)	0.4	1.0	1.2
Other Certified Professional Staff (FTE)	0.3	0.6	1.2
Administrators (FTE)	1.0	2.8	1.8

*Each school has its own unique characteristics for special education programs. Please contact the school for program specific information.

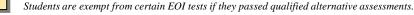
High School Curriculum (Units Offered in Selected Subject Areas)

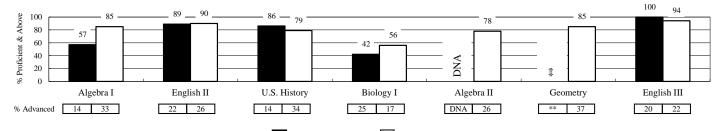
Language Arts	5.0
Science	4.0
Math	4.0
Social Studies	3.0
Fine Arts	6.0
Languages (non-English)	0.0
Total	22.0

2014-15 Student Performance (Regular Education Students, Full Academic Year)

High School End-of-Instruction Tests*

Results for non-high school students may be posted on the K-8 Profiles report.





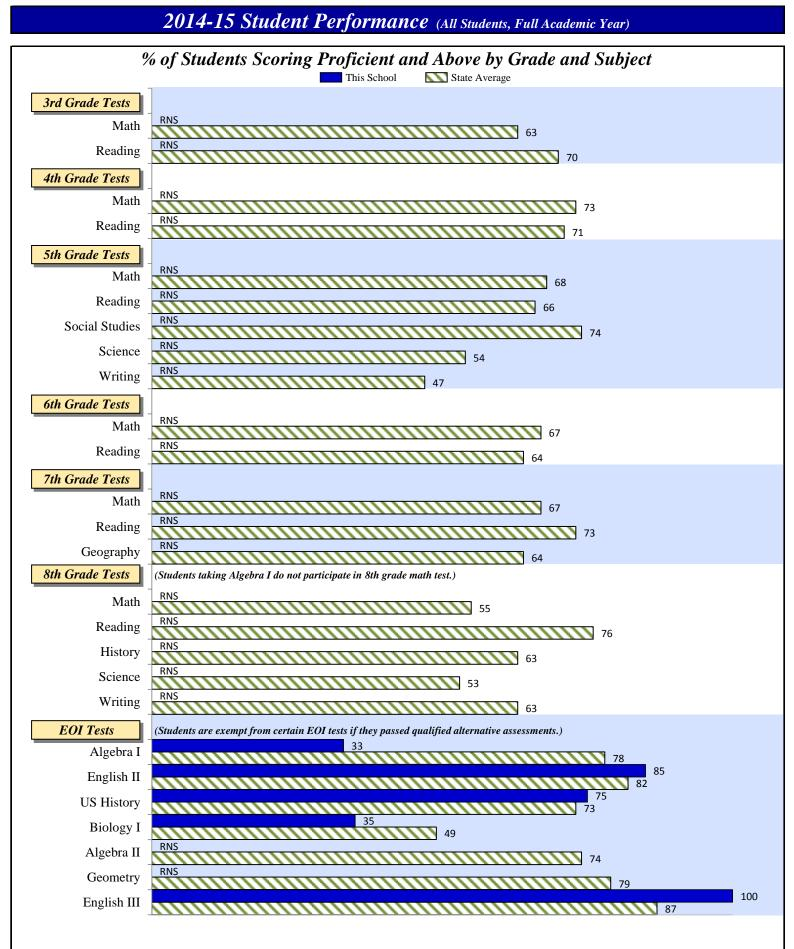


State Average

Additional High School Performance Measures

			High School
	This School	District	State Average
Senior Graduation Rate (2015 Seniors)	100.0%	100.0%	98.2%
4-Year Dropout Rate (Class of 2015)	11.1%	11.1%	7.8%
Average GPA of HS Seniors (2015 Seniors)	2.9	2.9	3.1
Career-Tech Occupationally-Specific Program Participation (2015 Seniors)	100.0%	100.0%	49.5%
Average ACT Score (Class of 2015)	16.8	16.8	20.7
HS Graduates Completing Regents' College-Bound Curriculum (2015 Seniors)	75.0%	75.0%	80.5%
Out-of-State College-Going Rate (2015 Seniors)	0.0%	0.0%	5.9%
Oklahoma College-Going Rate		New methodologies	
Oklahoma College Freshmen taking at least one remedial course		are under development.	
in Math, English, Science, or Reading		are under development.	
Oklahoma College Freshmen with GPA 2.0 or Above			

Oklahoma College Freshmen with GPA 2.0 or Above



Results Not Shown (RNS) for This School

Test results cannot be shown if no students were tested (grade not offered), if test results were not available (no record found), or if circumstances require that results be protected by federal privacy laws.